YETI Slimline

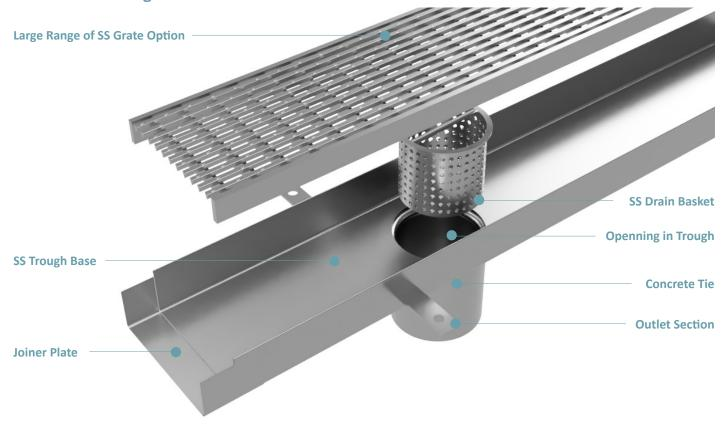
Stainless Steel Channel Drain System





Yeti

Yeti Slimline Range



Yeti Slimline is designed for superior drainage in depth limited installation areas. Our slimline range can be manufactured with a flat base, v base or cross break fall for shorter runs. Yeti slimline can be custom made with seal welded end caps and outlets in positions. We take the time to understand your project and send through a detailed product drawing prior to commencement with manufacturing. For longer runs we supply our slimline products as modular kits all made to length for rapid installation on site. Yeti Slimline is designed and manufactured for seemless installation and superior finish and drainage results.

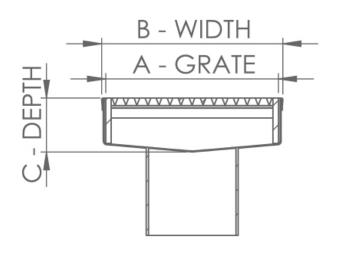
Channel Base Option



Specifications

Dimension	Α	В	C
Item Code	Slot width (mm)	Overall width (mm)	Drain depth (mm)
YSL60-20	60	70	20
YSL60-25	60	70	25
YSL60-30	60	70	30
YSL60-40	60	70	40
YSL60-50	60	70	50
YSL75-20	75	85	20
YSL75-25	75	85	25
YSL75-30	75	85	30
YSL75-40	75	85	40
YSL75-50	75	85	50
YSL100-20	100	110	20
YSL100-25	100	110	25
YSL100-30	100	110	30
YSL100-40	100	110	40
YSL100-50	100	110	50
YSLSPECIAL	custom	custom	custom

Cross Section

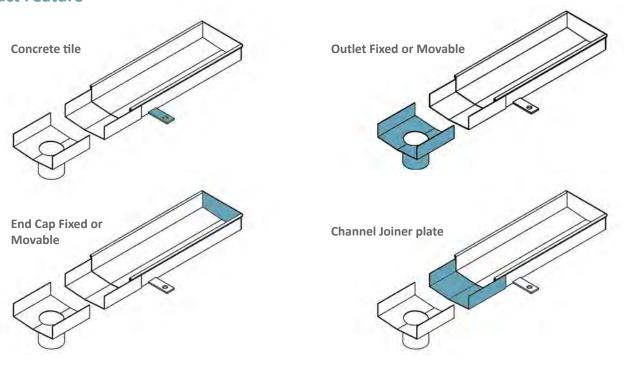





Grating Options



Product Feature



Contact Yeti today to discuss the best solution for your project



Yeti Civil Products Pty. Ltd

Ph: 03 9869 3299

E: sales@yeticivil.com.au W: www.yeticivil.com.au

A: 42G Maffra Street, Coolaroo, VIC 3048

